# Consumption of atmospheric methane by soils: A process-based model

## Andy J. Ridgwell,<sup>1</sup> Stewart J. Marshall and Keith Gregson

School of Biological Sciences, University of Nottingham, Sutton Bonington Campus, Loughborough, Leicestershire, England

**Abstract.** A process-based model for the consumption of atmospheric methane (CH<sub>4</sub>) by soils was developed to identify the most important factors affecting uptake rates and to determine whether the current uncertainties in the estimated size of the global soil sink might be reduced. Descriptions of diffusion and microbial oxidation processes, which together determine the CH<sub>4</sub> flux, were included. The results suggest that the global sink strength lies within the range 20-51 Tg yr<sup>-1</sup> CH<sub>4</sub>, with a preferred value of 38 Tg yr<sup>-1</sup> CH<sub>4</sub>. Dry tropical ecosystems account for almost a third of this total. Here microbial activity rather than diffusion is limiting uptake. It is also in these areas that the impact of any intensification in agriculture will be the most pronounced, with a possible future reduction in uptake in excess of 3 Tg yr<sup>-1</sup> CH<sub>4</sub>. This is in contrast to the overall impact of global warming, which is expected to leave the size of the global soil sink relatively unchanged.

## 1. Introduction

Methane is currently present in the atmosphere at a concentration of about 1.72 ppmv [*Houghton et al.*, 1996], contributing an estimated 15% to anthropogenic global warming [*Rodhe*, 1990]. CH<sub>4</sub> is removed from the atmosphere largely through reaction with hydroxyl molecules (OH) in the troposphere [*Fung et al.*, 1991] and also as a result of microbial oxidation in soils. Although recent estimates of 15-45 Tg yr<sup>-1</sup> CH<sub>4</sub> for the size of the global soil sink put it at only about 10% of that due to reaction with OH [*Houghton et al.*, 1995], the estimated excess of sources over sinks for CH<sub>4</sub>, which accounts for the present rate of atmospheric increase, is of a similar magnitude. Therefore, changes in the strength of the soil sink could potentially have a significant effect on future atmospheric CH<sub>4</sub> concentrations and thus on the rate and extent of global warming.

Global estimates of trace gas fluxes are commonly made by extrapolation from field and laboratory studies; point measurements are scaled up, assuming them to be representative of all locations sharing some common classification such as soil or ecosystem type [Matson et al., 1989; Schimel and Potter, 1995; Steudler et al., 1989]. Global fluxes are then estimated by multiplying the representative flux by the area within each classification [Dörr et al., 1993; Ojima et al., 1993; Potter et al., 1996]. However, the assumption that point measurements made at a limited number of locations and for a limited time period can really be representative of all locations over an extended time period can lead to significant errors [Aselmann, 1989; Matson et al., 1989]. Such extrapolations are valuable as initial estimates and for defining maximum and minimum limits, but they cannot necessarily provide information about fluxes under novel conditions, particularly those arising as a result of climatic change.

An alternative approach is to construct a "process-based" model. Here the most important biogeochemical processes determining trace gas exchange are modeled explicitly, usually within a regular array of cells representing areas of the Earth's surface. Soil, ecosystem, and meteorological data are provided by linking with suitable global databases. However, scale incompatibilities can still be a problem with this approach. Descriptions of trace gas processes are typically developed using single-location studies with characteristic scales of the order of a few centimeters. This is in contrast to their application over the entire globe, where characteristic scales can be over 100 km for a 1° by 1° grid near the equator. Process descriptions must therefore be reparameterized so as to be applicable at the coarser scale, which will inevitably result in a loss of accuracy and which may introduce significant errors if the processes involved respond in a nonlinear fashion [Schimel and Potter, 1995]. Use of a finer grid scale may reduce these errors, but the maximum resolution that can be employed is ultimately limited by the resolution of suitable data sets and also by consideration of the computational resources available. This type of model has been successfully applied to a number of trace gas processes, such as the production of N<sub>2</sub>O [Bouwman et al., 1993] and CO<sub>2</sub> [Potter et al., 1993] by soils and CH<sub>4</sub> by wetlands [Cao et al., 1996a] and rice paddies [Cao et al., 1996b] and the consumption of CH<sub>4</sub> by soils [Potter et al., 1996].

Consumption of atmospheric CH<sub>4</sub> by soils has been shown to be the result of an entirely biological oxidation process [Bender and Conrad, 1994; Whalen and Reeburgh, 1990]. The activity of methanotrophs (and thus the potential rate of CH<sub>4</sub> oxidation within the soil) is regulated by a number of environmental factors such as temperature, soil moisture, soil nitrogen content, organic matter content, and pH. However, the primary control on the flux of CH<sub>4</sub> into soils is usually considered to be the rate of diffusion of CH<sub>4</sub> within the topsoil [Born et al., 1990; Dörr et al., 1993], which is controlled by both the physical structure and moisture content of the soil. As a result, in fine-textured and/or relatively water-logged soils, low gaseous diffusivity tends to restrict uptake, and the flux of CH<sub>4</sub> into the soil is not significantly affected by the degree of microbial activity. Under conditions of high diffusivity, on the other hand, the rate of microbial oxidation is often limiting, especially in extremely dry soils when methanotrophs may experience a significant water stress. Between these two extremes, lies a regime where both effects will play a role in limiting CH<sub>4</sub> consumption [Reeburgh et al., 1993]. Accurate determination of the flux in all possible soil types and environmental conditions will therefore require, in addition to an estimation of gaseous diffusivity, an explicit treatment of microbial activity. Despite this, previous regional and global estimates have tended to place most emphasis on the physics of soil diffusivity, while biological controls over CH<sub>4</sub> uptake have taken a minor role. The aim of this study, then, is to develop a mechanistic model for global consumption of CH<sub>4</sub> by soils, which incorporates descriptions of the most important controlling factors, related to both gaseous diffusion and microbial activity.

## 2. Model Implementation

## 2.1. Calculation of Soil CH<sub>4</sub> Flux

A comprehensive description of the uptake of atmospheric  $CH_4$  by soils depends on the ability to model the depth profile of  $CH_4$  oxidation rate within the soil from all the controlling factors. Unfortunately, not enough is known about the physiology of the methanotrophs responsible to be able to derive such a distribution. Additionally, the soil profile information available on a global basis is restricted to little more than grain size fractions, whereas knowledge of soil organic matter content, inorganic N, and *p*H would also be required. A simplification of the system is therefore essential.

As a result of soil diffusivity being frequently limiting to  $CH_4$  uptake, *Potter et al.* [1996] devised a simple parameterization based on Fick's law of diffusion [*Monteith and Unsworth*, 1990]:

$$J_{\rm CH4} = D_{\rm CH4} \frac{\Delta C_{\rm CH4}}{\Delta z} \tag{1}$$

where  $J_{\text{CH4}}$  is the flux of CH<sub>4</sub> into the soil,  $D_{\text{CH4}}$  is the diffusivity of CH<sub>4</sub> in the topsoil (cm<sup>2</sup> s<sup>-1</sup>), and  $\Delta C_{\text{CH4}} / \Delta z$  is a fixed concentration gradient, taken to be 0.04 ppmv cm<sup>-1</sup>, on the basis of regression analysis of several published soil CH<sub>4</sub> concentration profiles [*Born et al.*, 1990; *Whalen et al.*, 1991]. Although *Potter et al.* [1996] modeled gaseous diffusivity from the consideration of soil texture, temperature, and moisture content, no explicit account was taken of the influence that microbial responses to environmental forcings may have upon  $J_{\text{CH4}}$ .

An alternative scheme, which retains the ability to account for changes in microbial oxidation activity, is to assume a profile of the oxidation rate constant against depth taken from experimental determinations. However, calculation of the CH<sub>4</sub> flux is not trivial, and in general, there will be no analytical solution unless the profile can be described by a simple function of depth such as a constant [Born et al., 1990; Striegl, 1993] or a negative exponential [Dörr et al., 1993; Striegl, 1993]. Alternatively, a numerical solution for one-dimensional diffusion with first-order reaction kinetics based on the partitioning of the soil profile into discrete layers [Kruse et al., 1996; Moldrup et al., 1996a, b; Striegl and Ishii, 1989] is possible. Extensive testing with a series of compartmentalized models suggested that there was no significant advantage to be gained in terms of the accuracy of flux estimation by the use of a profile taken directly from observations over the use of a much simpler triangular- or pulse-shaped approximation. In undisturbed soils, oxidation activity tends to be concentrated at depths of 5 - 7 cm [Adamsen and King, 1993; Bender and Conrad, 1994; Koschorreck and Conrad, 1993; Kruse et al., 1996; Schnell and King, 1994], although a few soils exhibit oxidation activity maxima significantly deeper than this [Reeburgh et al., 1997]. Away from the maximum there is typically a rapid reduction in activity toward the surface and a slightly gentler decline with increasing depth. All oxidation activity was therefore assumed to take place at a single depth of 6 cm in the soil (i.e., as a delta-function representation). This parameterization has the advantage that the flux rate could be approximated analytically, with no need for a computationally intensive, multiple-layer scheme.

The flux of atmospheric CH<sub>4</sub> into the soil ( $J_{CH4}$ ) is calculated on the basis that all CH<sub>4</sub> consumption takes place at a rate determined by a first-order oxidation rate constant  $k_d$  (s<sup>-1</sup>) and at depth  $z_d$ (centimeters). In addition, all oxidized CH<sub>4</sub> is assumed to originate from the atmosphere, ignoring possible methanogenic production of CH<sub>4</sub> within the soil, either in anoxic microsites [*Conrad*, 1995; *Tate and Striegl*, 1993] or at great depth [*Striegl et al.*, 1992; *Whalen and Reeburgh*, 1990]. The model will therefore not be able to account for the effect on soil flux of a shift in the balance between methanogenic production and methanotrophic consumption within the soil in response to changing environmental conditions, which can be important [*Keller et al.*, 1993; *Yavitt et al.*, 1993]. In the steady state the diffusive flux into the soil described by Fick's law (equation (1)) must be equal to the rate of microbial oxidation given by

$$J_{\rm CH4} = k_d \times C_{d\rm CH4} \tag{2}$$

where  $C_{dCH4}$  is the concentration of CH<sub>4</sub> at depth  $z_d$ . If  $C_{0CH4}$  is defined as the atmospheric CH<sub>4</sub> concentration (ppmv), setting  $\Delta z = z_d$  and  $\Delta C_{CH4} = C_{0CH4} - C_{dCH4}$  in (1) and equating (1) and (2) gives

$$D_{\rm CH4} \frac{(C_{\rm 0CH4} - C_{\rm dCH4})}{z_{\rm d}} = k_{\rm d} C_{\rm dCH4}$$
(3)

Writing (3) in terms of  $C_{dCH4}$ , substituting back into (1), and rearranging now gives

$$J_{\rm CH4} = \frac{C_{\rm 0CH4} D_{\rm CH4}}{z_d} \left( 1 - \frac{D_{\rm CH4}}{(D_{\rm CH4} + k_d z_d)} \right) \times F$$
(4)

where *F* is a factor (616.9 mg ppmv<sup>-1</sup> cm<sup>-1</sup> CH<sub>4</sub>) chosen to give  $J_{CH4}$  in units of mg m<sup>-2</sup> d<sup>-1</sup> CH<sub>4</sub>. Inspection of this formulation confirms that soil CH<sub>4</sub> uptake will not always be limited by gaseous diffusivity as is often assumed. Instead, to a first approximation, uptake depends on the ratio of diffusivity to methanotrophic activity, with uptake determined almost exclusively by diffusivity at high rates of microbial activity and by microbial activity at high diffusivities.

Although the atmospheric CH<sub>4</sub> concentration is observed to vary with both latitude and season [*Fung et al.*, 1991], for simplicity a fixed average value for  $C_{0CH4}$  of 1.72 ppmv [*Houghton et al.*, 1996] was adopted. This will result in errors of no more than 5%, even at high latitudes, which exhibit the greatest deviation of  $C_{0CH4}$  from the global mean.

Oxidation kinetics are assumed to remain first order over all possible soil  $CH_4$  concentrations from typical atmospheric values down to zero. In practice, although oxidation is observed to continue at mixing ratios of much less than 0.1 ppmv [*Bender and Conrad*, 1992, 1993; *Koschorreck and Conrad*, 1993; *Whalen et al.*, 1990], kinetics diverge from true first order below a threshold of about 0.3 ppmv [*Bender and Conrad*, 1993]. Considering that soils in which  $C_{dCH4}$  is likely to fall to below this threshold will be characterized by very low diffusivities and thus tend to have a relatively small flux, on average, errors due to the assumption of pure first-order kinetics will not be significant.

## 2.2. Calculation of Soil CH<sub>4</sub> Diffusivity

The gaseous diffusivity of  $\rm CH_4$  within the soil  $(D_{\rm CH4})$  is described by

$$D_{\rm CH4} = G_{\rm soil} \times G_T \times D_{\rm 0CH4} \tag{5}$$

where  $D_{0CH4}$  is the diffusivity of CH<sub>4</sub> in free air, taking a value at STP of 0.196 cm<sup>2</sup> s<sup>-1</sup> [*Cussler*, 1984], and  $G_{soil}$  and  $G_T$  are scalars accounting for the effects of soil structure and temperature respectively. It has been suggested that the aqueous diffusion of CH<sub>4</sub> in soil particle water films may play an important limiting role in uptake [Castro et al., 1995; Koschorreck and Conrad, 1993]. For simplicity, liquid phase transport has not been explicitly modeled in this study, although it is likely that the qualitative influence of soil moisture on uptake rate due to aqueous diffusion will be accounted for through changes in modeled gaseous diffusion. A distinct advantage of the diffusion-consumption flux calculation scheme (equation (4)) over the fixed gradient approach (equation (1)) is that any error in the estimation of diffusivity will be partly compensated for: an overestimation of D<sub>CH4</sub> will lead to a reduced concentration gradient in the soil, thereby reducing the resulting overestimation of  $J_{\rm CH4}$ , and vice versa.

**2.2.1.** Soil structural dependence. A number of different schemes for calculating gaseous diffusivity in porous media, such as soils, have been proposed. Some require the fitting of parameters from experimental studies on individual soils [*Nielson et al.*, 1984; *Troech et al.*, 1982] and so are unsuitable for global implementation. Others developed for more general application are derived by a "cut-and-random-rejoin" treatment and use estimates of total and air-filled porosity together with a tortuosity factor [*Millington and Quirk*, 1961; *Millington and Shearer*, 1971]. We adopt here the new parameterization of *Moldrup et al.* [1996b], with the scalar  $G_{soil}$  defined as

$$G_{\text{soil}} = \Phi^{4/3} \left(\frac{\varepsilon}{\Phi}\right)^{1.5 + 3/b}$$
(6)

where  $\Phi$  is the total pore volume (cm<sup>3</sup> cm<sup>-3</sup>),  $\varepsilon$  is the air-filled porosity (cm<sup>3</sup> cm<sup>-3</sup>), and *b* is a constant that can be empirically predicted from soil texture [*Saxton et al.*, 1986]. This parameterization gives a good prediction of the increase in diffusivity with soil-air content, and it has been found to be superior to the commonly used scheme of *Millington and Quirk* [1961] in a number of soils [*Moldrup et al.*, 1996b; *Olesen et al.*, 1996]. It is also mathematically simple, does not rely on the use of pore size classes, and has parameters that may be estimated from widely available soil characteristics.

**2.2.2.** Temperature dependence. The diffusivity of  $CH_4$  in free air is a function of temperature, with  $G_T$  defined after the linear approximation of *Potter et al.* [1996]:

$$G_T = 1.0 + 0.0055T \tag{7}$$

where T is the temperature in degrees Celsius.

**2.2.3.** Surface air turbulence effects. The effect of wind action in increasing the rate of mass transfer of  $CH_4$  is unlikely to extend any deeper than 1 or 2 cm, even in very coarse soils [*Farrell et al.*, 1966; *Scotter et al.*, 1967]. For most other soils the diffusion distance of 6 cm is likely to be an order of magnitude greater than the depth of influence of wind turbulence. This effect will therefore play only a very minor role in determining soil flux, and so it has been omitted.

### 2.3. Calculation of CH<sub>4</sub> Oxidation Activity

The  $CH_4$  oxidation rate constant  $k_d$  is defined by

$$k_d = r_N \times r_{sm} \times r_T \times k_0 \tag{8}$$

where  $k_0$  is the base oxidation rate constant for an uncultivated moist soil at 0°C and  $r_N$ ,  $r_{sm}$ , and  $r_T$  are adjustment factors accounting for the effects of agriculture, suboptimal soil moisture conditions, and temperature, respectively. The *p*H has been shown to be an important factor at elevated CH<sub>4</sub> levels [*Dunfield et al.*, 1993], with a clear optimum for methanotrophic activity. However, studies performed at ambient *p*CH<sub>4</sub> are much less conclusive [*Hütsch et al.*, 1994; *Yavitt et al.*, 1993], while *Dörr et al.* [1993] could find no significant correlation between *p*H and CH<sub>4</sub> uptake rate in a wide range of soils. Furthermore, as there is currently no global data set for topsoil *p*H, it was necessary to omit the influence of *p*H from the model description.

Reported peak oxidation rate constants in nonagricultural soils range from under  $2 \times 10^{-4}$  s<sup>-1</sup> to over  $5.0 \times 10^{-3}$  s<sup>-1</sup> [Adamsen and King, 1993; Bender and Conrad, 1994; Koschorreck and Conrad, 1993; Schnell and King, 1994], with equivalent agricultural soils typically exhibiting about 30% of this [Bender and Conrad, 1994;

Koschorreck and Conrad, 1993]. A value for  $k_0$  was obtained by fitting calculated fluxes generated using equation (4) together with measured values of gaseous diffusivity to observed values, correcting for soil temperature (where reported), as is shown in Table 1. A  $k_0$  value of  $8.7 \times 10^{-4} \text{ s}^{-1}$  ( $R^2 = 0.55$ ) was obtained, which is consistent with the reported range of rate constants. Use of a fixed gradient scheme resulted in a considerably poorer fit to the observed  $J_{\text{CH4}}$  data, with an optimized gradient of 0.039 ppmv cm<sup>-1</sup> giving an  $R^2$  of only 0.08.

**2.3.1.** Temperature response. A number of studies have reported temperature responses of atmospheric  $CH_4$  consumption both in situ [Born et al., 1990; Castro et al., 1995; Crill, 1991; Koschorreck and Conrad, 1993] and with soil samples incubated in the laboratory [Crill et al., 1994; King and Adamsen, 1992; Whalen and Reeburgh, 1996]. The measured temperature dependence of atmospheric  $CH_4$  uptake is profoundly influenced by the diffusive regime, particularly for measurements made in situ and on undisturbed cores, where there can be virtually no temperature response at low diffusivities and a pronounced response at high diffusivities [Mosier et al., 1996]. Any determination of temperature dependence where diffusion is limiting to some degree will therefore not elucidate the underlying effect upon methanotrophic behavior.

Increasing microbial activity with temperature can typically be described by a function of the form  $Q_{10}^{(T/10)}$ , where  $Q_{10}$  is the 10° temperature quotient. Incubation studies at elevated CH<sub>4</sub> mixing ratios with mainly landfill cover soils have found  $Q_{10}$  values over temperatures in the range 0° - 20°C of 1.8 - 2.0 [Boeckx et al., 1996], 1.4 - 2.1 [Dunfield et al., 1993], and 1.8 - 2.1 [Whalen et al., 1990]. Although Crill et al. [1994] found a  $Q_{10}$  value of only 1.3 in incubation experiments at 10 ppmv, their samples were considerably larger and more moist, so it seems quite likely that diffusion was still limiting. A  $Q_{10}$  value of around 2.0 is consistent with typical values for enzymatic activity [Atlas and Bartha, 1987] and also with values adopted in other trace gas flux modeling studies [Cao et al., 1996a; Potter et al., 1993; Parton et al., 1996; Schimel and Potter, 1995]. Despite there being no reliable  $Q_{10}$  results for methanotrophic activity under atmospheric CH<sub>4</sub> concentrations, considering that a  $Q_{10}$  value of 2.0 appears to have such general microbiological applicability [Schimel and Potter, 1995], it was adopted here. After a maximum has been reached in the region of 25° - 31°C, activity rapidly declines [Boeckx and van Cleemput, 1996; Boeckx et al., 1996; Whalen et al., 1990; Whalen and Reeburgh, 1996]. The complete temperature response is thus of the form shown in Figure 1.

Some studies report significant CH<sub>4</sub> oxidation occurring at temperatures down to a couple of degrees below zero [*Castro et al.*, 1995; *Crill et al.*, 1994; *King and Adamsen*, 1992], unless the soil is frozen, when CH<sub>4</sub> uptake virtually ceases [*Castro et al.*, 1995; *Crill*, 1991; *King and Adamsen*, 1992; *Koschorreck and Conrad*, 1993]. In this study, when monthly mean temperatures fall below 0°C, the surface layers of the soil are assumed to freeze, so that  $r_T$  is then set to zero.

The scalar  $r_T$  is therefore defined as

$r_T = 0$	$T < 0^{\circ} C$	(9a)
$r_T = \exp[0.0693T - 8.56 \times 10^{-7} T^4]$	$T \ge 0^{\circ} C$	(9b)

where *T* is the temperature in degrees Celcius. The function for  $T \ge 0^{\circ}$ C was chosen to have a  $Q_{10}$  response of 2.0 over the interval

0°-15°C and to produce an approximate fit to experimental measurements [*Dunfield et al.*, 1993; *Whalen et al.*, 1990; *Whalen and Reeburgh*, 1996].

2.3.2. Cultivation response. Nitrogen input to the soil as a result of agricultural fertilizer application, particularly when in an inorganic form, has been found to have a profound inhibitory effect on CH<sub>4</sub> oxidation activity [Castro et al., 1995; Hütsch et al., 1993; King and Schnell, 1994; Schnell and King, 1994; Steudler et al., 1989], although the mechanism by which this inhibition operates has still not been fully determined. Typically, it can reduce soil uptake by the order of 60%, but there is wide variability, with a complete cessation of uptake being reported in some cases [Hütsch et al., 1993]. The underlying microbial response to N application is difficult to deduce from the various studies to date, primarily because of the likely differences in the degrees of diffusive control on uptake between studies. Reduction in methanotroph activity as a result of land conversion for agriculture, due to both the application of N-based fertilizers and reduced soil organic matter content [Hütsch et al., 1994], is therefore parameterized rather simply, according to the intensity of cultivation. Oxidation activity in land under 100% cultivation is assigned a multiplication factor of 0.25, chosen to enable the model to reproduce the range of reported cultivation-related reductions in consumption when typical soil diffusivities are taken into account. The scalar  $r_N$  is therefore defined as

$$r_N = 1.0 - (0.75 \times I_{\text{cult}})$$
 (10)

where  $I_{cult}$  is the fractional intensity of cultivation [*Matthews*, 1983]. Reduction in CH<sub>4</sub> uptake due to physical changes in soil structure arising out of land conversion [*Dobbie et al.*, 1996; *Hütsch*, 1996; *Keller et al.*, 1993] is implicit within this factor. No attempt has been made to account for the effect of anthropogenically enhanced atmospheric nitrogen deposition, which has been estimated to reduce CH<sub>4</sub> fluxes by about 30% in urban areas [*Goldman et al.*, 1995], as its global distribution is not well known.

**2.3.3. Soil moisture response.** Low moisture content has been observed to suppress  $CH_4$  uptake by soils [*Mosier et al.*, 1996; *Nesbit and Breitenbeck*, 1992; *Torn and Harte*, 1996; *Whalen et al.*, 1990]. However, the lack of sufficient soil textural and hydrological information in many of these studies makes it difficult to compare the various quoted thresholds of soil moisture content in terms of water potential. In addition, as the soil water balance submodel used here makes no attempt to predict soil drying beyond wilting point, when inhibition would be greatest, a general scheme for soil microbial activity was adopted. The function describing the soil moisture scalar  $r_{sm}$  was adapted from *Potter et al.* [1993]:

$$r_{sm} = 1.0$$
  $(P + SM) / ETp > 1.0$  (11a)

$$r_{sm} = (P + SM) / ETp$$
  $(P + SM) / ETp \le 1.0$  (11b)

where *P* is the monthly precipitation, *SM* is the soil moisture stored to a depth of 30 cm (or to the rooting depth if less), and *ETp* is the potential evapotranspiration. Some studies also limit soil microbial activity at high soil moisture contents [*Parton et al.*, 1996; *Potter et al.*, 1993], when oxygen supply would be restricted. However, the microaerophilic nature of methanotrophic bacteria [*Hanson*, 1980] makes this addition unnecessary.

#### 2.4. Global Application

To estimate the size of the global soil sink for CH<sub>4</sub>, the diffusion-consumption submodel was applied to a 1° by 1° grid. A mask was constructed for areas where consumption was certain to be negligible, initially defined by areas of water (including ocean and lakes) and land ice [*Matthews*, 1983]. Areas defined as desert were also masked out [*Matthews*, 1983], assuming the consumption of atmospheric CH<sub>4</sub> to be associated with the production of CO<sub>2</sub> within the soil [*Dörr et al.*, 1993] and thus with the presence of vegetation. Although wetland soils can become net consumers of atmospheric CH<sub>4</sub> when the water table falls in dry seasons [*Harriss and Sebacher*, 1982] or by land drainage [*Martikainen et al.*, 1995], consumption of atmospheric CH<sub>4</sub> is generally a property of aerobic soils. For this reason, areas of permanent wetland were masked out according to their distribution and coverage [*Matthews and Fung*, 1987].

Average monthly precipitation and near-surface air temperature were taken from *Legates and Willmott* [1992]. Soil temperature at a depth of 6 cm was assumed to follow air temperature. This is a reasonable assumption given that the damping depth for annual air temperature cycles, even in poorly conducting peaty soils, is greater than 1 m [*Monteith and Unsworth*, 1990] and gives a minimum 95% of the surface amplitude at the depth where oxidation activity is concentrated.

The structure of the complete global model is shown schematically in Figure 2.

**2.4.1.** Derivation of soil properties. Soil physical properties required by the water balance and gaseous diffusivity calculations were estimated from soil particle size fractions after *Saxton et al.* [1986]. Soil particle size information consisted of two sets of data, describing percent sand and clay content, both derived from a global soil properties database [*Webb et al.*, 1992]. Since the average soil properties over the depth affecting diffusion will not necessarily be representative of those over the entire rooting depth, one set of data was averaged over the diffusion depth (6 cm) for use in gaseous diffusivity calculations, while another was averaged over 150 cm for use in the soil water balance submodel.

2.4.2. Soil water balance. The soil water balance submodel was based on the widely used "bucket" formulation, where changes in stored moisture arise out of imbalances between gains (precipitation) and losses (evapotranspiration and surface runoff) to the system [Bouwman et al., 1993; Potter et al., 1993; Vörösmarty et al., 1989]. The scheme used here is similar to that of Potter et al. [1993] and so will not be discussed in detail. The main differences were the use of a simpler soil drying curve (representing the resistance of an already drying soil to further moisture loss) and the estimation of rooting depth (for use in calculating soil water storage capacity), which was initially assigned following a scheme based on vegetation type [Webb et al., 1991] and modified according to cultivation intensity [Matthews, 1983] and soil profile thickness [Webb et al., 1992]. Any precipitation added to the system in excess of the soil's field capacity was assumed to be lost as runoff with no transfer of moisture between grid cells. This is likely to result in an overestimation of CH<sub>4</sub> uptake during periods of intense rainfall, when soil water content may exceed field capacity, restricting gaseous diffusivity to near zero.

The water balance submodel was initialized by setting the soil to a uniform moisture ratio of 50% for all months. It was then run repeatedly until the average yearly soil moisture converged to within 0.01% between successive years.

## 3. Results and Discussion

## 3.1. Model Validation

**3.1.1. Diffusion-consumption submodel.** The full range of predicted gaseous diffusivity (0.001-0.04 cm<sup>2</sup> s<sup>-1</sup>) and oxidation rate constant (<0.0001-0.0036 s<sup>-1</sup>) allows for a range in CH<sub>4</sub> uptake of <0.01-2.45 mg m<sup>-2</sup> d<sup>-1</sup> CH<sub>4</sub>. This covers the bulk of typical measurements [*Dörr et al.*, 1993], although a number of studies have reported fluxes in excess of 2.5 mg m<sup>-2</sup> d<sup>-1</sup> CH<sub>4</sub> [*Adamsen and King*, 1993; *Crill*, 1991; *Steudler et al.*, 1989], which cannot be explained by the current model configuration.

The diffusion-consumption scheme (equation (4)) was validated against two of the weekly average  $CH_4$  uptake time series presented by *Mosier et al.* [1996], from which soil temperature, water content, and flux data were sampled (N = 30). For the first of the Mosier et al. time series, our scheme gave an  $R^2$  value of 0.35, whereas none of the observed variance could be explained using a fixed gradient approach. However, our scheme performed very poorly against the second time series, although once measurements for which there was evidence of a significant inhibition of methanotrophic activity through water stress were removed, and allowance was made for the fact that  $CH_4$  oxidation at this site appeared to be N-inhibited, an  $R^2$ value of 0.05 was obtained. This was still an improvement over the fixed gradient method.

**3.1.2.** Global model. Global models where the characteristic spatial and temporal scales are substantially different from those of experimental measurements are virtually impossible to validate satisfactorily. However, as discussed in section 3.2, the model predictions are in broad agreement with global and regional estimates made by other methods.

#### 3.2. Basic (Biological) Model

The size of the global soil sink of atmospheric  $CH_4$  ( $J_{tot}$ ) is estimated at 37.8 Tg yr<sup>-1</sup> CH<sub>4</sub> by our model. This figure lies comfortably within the Intergovernmental Panel on Climate Change (IPCC) estimate of 15-45 Tg yr<sup>-1</sup> CH<sub>4</sub> [Houghton et al., 1996]. It is also consistent with the range of possible values of 5.6-58.2 Tg yr<sup>-1</sup> CH<sub>4</sub> proposed by Born et al. [1990], and with the best estimate of *Dörr et al.* [1993] of 28.7 Tg yr<sup>-1</sup> CH<sub>4</sub> (range 9.0-55.9 Tg yr<sup>-1</sup> CH<sub>4</sub>) made on the basis of a soil texture parameterization derived from an extensive survey of mainly Central European soils. The estimate presented here does, however, differ significantly from the model-derived estimate of Potter et al. [1996] of 17 Tg yr<sup>-1</sup> CH<sub>4</sub>. The primary reason for this is their assumption of a fixed soil  $CH_4$ concentration gradient set at a relatively low value of 0.04 ppmv cm<sup>-1</sup>. As they point out, this is a very conservative estimate which cannot explain fluxes larger than 1.0 mg m<sup>-2</sup> d<sup>-1</sup> CH<sub>4</sub>, which are widely observed in soils. Using a higher gradient of 0.07 ppmv cm<sup>-1</sup>, they reported a figure of nearly 30 Tg yr<sup>-1</sup> CH<sub>4</sub>, which is closer to the findings of this present study.

The global distribution of  $CH_4$  uptake is shown in Plate 1a. Uptake averaged by aggregated Holdridge life zone [*Leemans*, 1992] is detailed in Table 2. Dry tropical ecosystems tend to dominate as a result of the high diffusivity of the dry sandy soils characteristic of these areas, in association with high temperature driven microbial activity. However, this is in contrast to experimental studies that suggest that annual fluxes in tropical areas are generally much lower [*Keller et al.*, 1993]. This is because only the oxidation of  $CH_4$  in soils is considered, which will predict a low rate of consumption during periods of soil waterlogging owing to restricted gaseous diffusivity. Flux measurements, on the other hand, can register a net emission of  $CH_4$  if the soil becomes anaerobic. Annual uptake based on flux measurements may then be quite small or even negative, with net emission during wet seasons offsetting consumption at other times of the year.

**3.2.1. Effects of microbial water stress.** The effect of the scheme for the estimation of microbial water stress adopted here was to suppress  $J_{\text{tot}}$  by over 16% from a maximum of 45.2 Tg yr<sup>-1</sup> CH<sub>4</sub>. The model is therefore relatively sensitive to this choice, and the use of a considerably more complex surface scheme that is able to predict the drying of surface layers beyond the permanent wilting point would probably be justified.

**3.2.2. Effects of agriculture.** The effect of land conversion for agriculture and particularly the use of inorganic nitrogen fertilizers was to reduce  $J_{tot}$  by 3.7 Tg yr<sup>-1</sup> CH<sub>4</sub> from a potential 41.5 Tg yr<sup>-1</sup> CH<sub>4</sub>. *Potter et al.* [1996] estimated the global effect of agriculture at around 13%, which is not dissimilar from the 9% reduction predicted here. The effect on  $J_{tot}$  of the degree to which agricultural land use reduces CH<sub>4</sub> oxidation activity in the soil is shown in Figure 3, and the effects of cultivation by ecosystem classification are shown in Table 2. *Dobbie et al.* [1996] estimated a reduction of 2.3 Tg yr<sup>-1</sup> CH<sub>4</sub> due to land conversion to agriculture in the temperate zone, while *Ojima et al.* [1993] estimated that it could be as high as 6 Tg yr<sup>-1</sup> CH<sub>4</sub>, some 19% of the potential (undisturbed) soil sink in the temperate region.

Future intensification of agriculture, particularly in currently nonintensively cultivated dry tropical regions, can be expected to have a significant impact. The effect of the suppression of methanotrophic activity in temperate areas by cultivation is restricted by the predominantly diffusion-limited nature of the processes in these soils. In much warmer and drier regions where diffusion may not generally be limiting, the full impact on uptake of a reduction in methanotrophic activity can potentially be realized. An equivalent intensity of cultivation would therefore be likely to produce far more than the average 19% temperate zone reduction. If all areas defined as having a cultivation intensity  $\geq 20\%$  [*Matthews*, 1983] are set to 100% (representing global application of intensive agriculture), then  $J_{tot}$  falls by almost 5 Tg yr<sup>-1</sup> CH<sub>4</sub> to 33.2 Tg yr<sup>-1</sup> CH<sub>4</sub>, of which over 3 Tg yr<sup>-1</sup> CH<sub>4</sub> occurs in dry tropical regions.

3.2.3. Seasonal variations in CH<sub>4</sub> consumption. Figure 4 shows the seasonality in CH4 consumption averaged by latitude zone. As would be expected from consideration of climatic factors alone, zones nearest the equator  $(\pm 30^\circ)$  show very little seasonality in CH<sub>4</sub> uptake, whereas higher latitudes have a much more pronounced response, with an almost total cessation of consumption during cold winter months in the northern hemisphere. Contrasting this with the seasonality in consumption calculated with the temperature dependence of methanotrophic activity removed (not shown), suggests that much of the seasonal control on CH<sub>4</sub> uptake at midlatitudes and high latitudes is due to changes in diffusivity within the soil arising from changing soil moisture content. However, temperature-driven variations in microbial activity appear to restrict the potential summer maximum at high northern latitudes (90° - 60°N) by over 25%, and they significantly enhance the corresponding trend in the response of southern midlatitudes (30° -60°S).

#### 3.3. Fixed Soil CH<sub>4</sub> Gradient Model

As a comparison of flux estimation schemes, our model was adjusted to use a fixed  $CH_4$  gradient in the soil. A value of 0.087 ppmv cm<sup>-1</sup> was chosen to generate a similar value for  $J_{tot}$  (38.0 Tg yr<sup>-1</sup> CH<sub>4</sub>) as the basic model. The result of this was a global distribution as shown in Plate 1b. The very pronounced contrast in uptake at similar latitudes is due primarily to variations in soil texture, and in general, low CH<sub>4</sub> uptake correlates strongly with regions of high-percent clay soils (not shown).

The differences in flux distribution between the biological and fixed gradient models (i.e., Plates 1a and 1b, respectively) arise out of the sole control over CH<sub>4</sub> uptake of gaseous diffusivity in the fixed gradient model. This highlights the regions where environmental conditions are such that microbial oxidation activity is strongly limiting to uptake. The impact of agricultural land use (mainly through the inhibition of methanotrophic activity by N-based fertilizers) can be seen, particularly in central North America. The effects of microbial water stress in restricting uptake in regions bordering areas of permanent desert are also apparent. It should be noted that these are areas where soils are relatively coarse, and thus soil diffusivity is not limiting. Conversely, there is very little effect on uptake of the intensive cultivation in much of Europe, where soils tend to be relatively fine, and thus uptake is largely limited by the resulting low soil diffusivity. Also apparent in the spatial contrast between the two models is the substantial underestimation by the fixed gradient model of uptake in low-diffusivity clay soils (e.g., South America, equatorial Africa, and Southeast Asia). As a result, the importance of soil texture in determining the spatial flux distribution appears to be much less in the biological model.

### 3.4. Sensitivity Analysis

**3.4.1.** Model parameters. Probably the most critical single parameter in the model, and the one for which there is the least confidence, is the base oxidation rate constant  $k_0$ . The sensitivity of global uptake to the value of this constant is shown in Figure 5. It is apparent that although  $J_{\text{tot}}$  is relatively sensitive to  $k_0$  at low values, in general, the choice of  $k_0$  will be significantly less critical than would be the choice of  $\Delta C / \Delta z$  in a fixed gradient calculation scheme, where  $J_{\text{tot}}$  is directly proportional to  $\Delta C / \Delta z$ . Assuming the confidence limits in  $k_0$  to be the maximum and minimum values which still achieve a fit to the flux data of Table 1 with  $R^2 > 0$ , a likely range for  $J_{\text{tot}}$  is 20 - 51 Tg yr<sup>-1</sup> CH<sub>4</sub>.

**3.4.2.** Choice of gaseous diffusivity scheme. Use of the *Millington and Shearer* [1971] gaseous diffusivity scheme resulted in a slightly higher estimate for  $J_{tot}$  of 42.4 Tg yr<sup>-1</sup> CH<sub>4</sub>. However, the *Millington* [1959] and *Millington and Quirk* [1961] schemes both resulted in much lower estimates of 24.4 and 25.0 Tg yr<sup>-1</sup> CH<sub>4</sub>, respectively, which is not unexpected given their tendency to underpredict gaseous diffusivity [*Davidson and Trumbore*, 1995; *Moldrup et al.*, 1996b]. A degree of care must therefore be taken in the choice of scheme. One deficiency in the coupling of the gaseous diffusivity and soil water balance schemes is that soil diffusivities much greater than 0.04 cm<sup>2</sup> s<sup>-1</sup> are not predicted, although they have been observed in the field [*Dörr et al.*, 1993]. The reason for this is likely to be the artificial restriction of the minimum soil water potential to wilting point. It is also possible that the presence of macropores, such as worm and root channels and cracks from

wetting-drying cycles, are important in generating the highest observed diffusivities, although the incorporation of these effects would then require consideration of the macropore structure of the soil, which would be extremely complex.

3.4.3. Climatic change. The effect of changes in global temperatures on J<sub>tot</sub> was initially investigated in a rather crude manner by uniformly incrementing all of the monthly average temperature values by between 0.5° and 5.0°C. Soil moisture was not allowed to respond to this change. The response of  $J_{tot}$  is shown in Figure 6. Initially, increases at high latitudes dominate the global response (not shown), but beyond about 1° of warming, declining uptake rates at low latitudes start to determine the overall response, which is a result of the steep decline in microbial activity beyond the peak at 25° - 30°C (Figure 1). Although the response of  $J_{\text{tot}}$ could be expected to be different with a more realistic global distribution of temperature increase and/or an alternative microbial temperature response function, it seems likely that  $J_{tot}$  is relatively insensitive to the direct effects of temperature change during global warming. If average monthly soil moisture content is now allowed to decrease in response to increasing air temperature (still with no precipitation changes accounted for), then  $J_{\rm tot}$  is unlikely to exceed about 41.5 Tg yr<sup>-1</sup> CH<sub>4</sub> (Figure 6). Obviously, the highly simplified nature of the water balance scheme together with the crude climate change forcing applied mean that little weight can be attached to such estimates. Despite this, an increase in global CH4 sink strength with global warming of about 1 Tg yr<sup>-1</sup> °C<sup>-1</sup> CH<sub>4</sub> can probably be taken as a reliable upper limit.

An alternative method for estimating the possible impacts of climate change is to hybridize process-based and flux extrapolation approaches. In this case, average modeled fluxes for each Holdridge life zone [*Leemans*, 1992] are kept constant, while the change in the area of each zone under a global warming is considered. Average zonal fluxes were therefore applied to the estimated area of each Holdridge life zone under a  $\times 2$  CO<sub>2</sub> scenario [*Leemans*, 1990], giving a slight increase in  $J_{tot}$  of 1.7 to 39.5 Tg yr<sup>-1</sup> CH<sub>4</sub>.

## 4. Conclusions

The estimate of 37.8 Tg yr<sup>-1</sup> CH<sub>4</sub> presented here for the size of the global atmospheric methane soil sink is consistent with most previous estimates. This study supports the current IPCC range of 15 - 45 Tg yr<sup>-1</sup> CH<sub>4</sub> [*Houghton et al.*, 1996] but offers no justification for any downward revision of this to 15 - 30 Tg yr<sup>-1</sup> CH<sub>4</sub>, as proposed by *Potter et al.* [1996]. The size of the global soil sink appears surprisingly insensitive to the effects of global warming. It is likely that the impact of a ×2 CO<sub>2</sub> scenario will result in a change in sink strength within the range -1 to +3 Tg yr<sup>-1</sup> CH<sub>4</sub>. This is a smaller change than that which might arise as a consequence of any significant future intensification of agriculture.

Considering the importance of dry tropical ecosystems, which account for over 28% of the global sink from only 18% of the land area, and the paucity of experimental measurements there, considerably more research in these regions is highly desirable. In contrast, temperate ecosystems, which from a similar land area account for only 19% of the soil sink, have tended to receive most of the research effort.

To further improve process-based model descriptions of the consumption of  $CH_4$  by aerobic soils, future experimental studies on microbially mediated factors affecting uptake rates are required,

with reference to the degree to which gaseous diffusivity is limiting to that uptake. Ideally, in such studies, determinations of the gaseous diffusivity in the topsoil should be included. Allowance can then be made for the control on uptake exerted by the diffusion rate, and the underlying methanotrophic behavior can be determined. Diffusivity measurements in the field, though, are both difficult and cumbersome [*Davidson and Trumbore*, 1995], so that it is not surprising that they are rarely made alongside flux measurements. An acceptable compromise would be for the routine analysis of soil properties and hydrological state to be performed, which would allow estimates of soil diffusivity to be made via standard calculation schemes.

The next major step in CH4 flux modeling should be to take a less reductionist approach. This current study has focused purely on the consumption of atmospheric CH<sub>4</sub>, with no account taken of CH<sub>4</sub> production within the soil. In a similar manner, previous emission models have taken no account of the possibility of net consumption of atmospheric CH<sub>4</sub>. An integrated CH<sub>4</sub> consumption and production model is therefore required in order to address the contribution of soils as a whole (both aerobic and anaerobic) to the atmospheric CH<sub>4</sub> budget. In fact, there is no reason why a sufficiently comprehensive soil scheme, able to account for both aerobic and anaerobic conditions and processes, could not be utilized to estimate the atmospheric exchange of CO2 and N2O in addition to CH<sub>4</sub>, all as part of a single global model. However, for this to be achievable, substantial progress is required in the construction of data sets of global soil properties (both physical and chemical) at an increased vertical and horizontal resolution.

Acknowledgment. This research was in part funded by the Natural Environmental Research Council in the form of a grant to AJR to study for the M.Sc. in Environmental Science at Nottingham University.

#### References

- Adamsen, A. P. S., and G. M. King, Methane consumption in temperate and subarctic forest soils: Rates, vertical zonation, and responses to water and nitrogen, *Appl. Environ. Microbiol.*, 59, 485-490, 1993.
- Aselmann, I., Global-scale extrapolation: A critical assessment, in Exchange of Trace Gases Between Terrestrial Ecosystems and the Atmosphere, edited by M. O. Andreae and D. S. Schimel, pp. 119-133, John Wiley, New York, 1989.
- Atlas, R. M., and R. Bartha, *Microbial Ecology: Fundamentals and Applications*, 533 pp., Benjamin-Cummings, Redwood City, Calif., 1987.
- Bender, M., and R. Conrad, Kinetics of CH<sub>4</sub> oxidation in oxic soils exposed to ambient air or high CH<sub>4</sub> mixing ratios, *FEMS Microbiol. Ecol.*, 101, 261-270, 1992.
- Bender, M., and R. Conrad, Kinetics of methane oxidation in oxic soils, *Chemosphere*, 26, 687-696, 1993.
- Bender, M., and R. Conrad, Methane oxidation activity in various soils and freshwater sediments: Occurrence, characteristics, vertical profiles, and distributions on grain size fractions, J. Geophys. Res., 99, 16,531-16,540, 1994.
- Boeckx, P., and O. van Cleemput, Methane oxidation in a neutral landfill cover soil: Influence of moisture content, temperature and nitrogen-turnover, J. Environ. Qual., 25, 178-183, 1996.
- Boeckx, P., O. van Cleemput, and I. Villaralvo, Methane emission from a landfill and the methane oxidizing capacity of its covering soil, *Soil Biol. Biochem.*, 28, 1397-1405, 1996.
- Born, M., H. Dörr, and I. Levin, Methane consumption in aerated soils of the temperate zone, *Tellus Ser. B*, 42, 2-8, 1990.
- Bouwman, A. F., I. Fung, E. Matthews, and J. John, Global analysis of the potential for N<sub>2</sub>O production in natural soils, *Global Biogeochem. Cycles*, 7, 557-597, 1993.

- Cao, M., S. Marshall, and K. Gregson, Global carbon exchange and methane emissions from natural wetlands: Application of a process-based model, J. Geophys. Res., 101, 14,399-14,414, 1996a.
- Cao, M., K. Gregson, S. Marshall, J. B. Dent, and O. W. Heal, Global methane emissions from rice paddies, *Chemosphere*, 5, 879-897, 1996b.
- Castro, M. S., P. A. Steudler, J. M. Melillo, J. D. Aber, and R. D. Bowden, Factors controlling atmospheric methane consumption by temperate forest soils, *Global Biogeochem. Cycles*, 9, 1-10, 1995.
- Conrad, R., Soil microbial processes involved in production and consumption of atmospheric trace gases, *Adv. Microb. Ecol.*, 14, 207-250, 1995.
- Crill, P. M., Seasonal patterns of methane uptake and carbon dioxide release by a temperate woodland soil, *Global Biogeochem. Cycles*, 5, 319-334, 1991.
- Crill, P. M., P. J. Martikainen, H. Hykanen, and J. Silvola, Temperature and N fertilization effects on methane oxidation in a drained peatland soil, *Soil Biol. Biochem.*, 26, 1331-1339, 1994.
- Cussler, E. L., Diffusion: Mass transfer in fluid systems, Cambridge Univ. Press, New York, 1984.
- Davidson, E. A., and S. E. Trumbore, Gas diffusivity and production of CO<sub>2</sub> in deep soils of the eastern Amazon, *Tellus Ser. B*, 47, 550-565, 1995.
- Dobbie, K. E., K. A. Smith, A. Priemé, S. Christensen, A. Degorska, and P. Orlanski, Effect of land use on the rate of methane uptake by surface soils in Northern Europe, *Atmos. Environ.*, 30, 1005-1011, 1996.
- Dörr, H., L. Katruff, and I. Levin, Soil texture parameterization of the methane uptake in aerated soils, *Chemosphere*, 26, 697-713, 1993.
- Dunfield, P., R. Knowles, R. Dumont, and T. R. Moore, Methane production and consumption in temperate and subarctic peat soils: Response to temperature and pH, *Soil Biol. Biochem.*, 25, 321-326, 1993.
- Farrell, D. A., E. L. Greacen, and C. G. Gurr, Vapour transport in soil due to air turbulence, *Soil Sci.*, 102, 305-313, 1966.
- Fung, I., J. John, J. Lerner, E. Matthews, M. Prather, L. P. Steele, and P. J. Fraser, Three-dimensional model synthesis of the global methane cycle, J. Geophys. Res., 96, 13,033-13,065, 1991.
- Goldman, M. B., P. M. Grofman, R. V. Pouyat, M. J. McDonnell, and S. T. Pickett, CH<sub>4</sub> uptake and N availability in forest soils along an urban to rural gradient, *Soil Biol. Biochem.*, 27, 281-286, 1995.
- Hanson, R. S., Ecology and diversity of methylotrophic organisms, Adv. Appl. Microbiol., 26, 3-39, 1980.
- Harriss, R. C., and D. I. Sebacher, Methane flux in the Great Dismal Swamp, *Nature*, 297, 673-674, 1982.
- Houghton, J. T., L. G. Meira Filho, J. Bruce, H. Lee, B. A. Callander, E. Haites, N. Harris, and K. Maskell (Eds.), *Climate Change 1994: Radiative Forcing of Climate Change and an Evaluation of the IPCC IS92 Emission Scenarios*, 339 pp., Cambridge Univ. Press, New York, 1995.
- Houghton, J. T., L. G. Meira Filho, B. A. Callander, N. Harris, A. Kattenberg, and K. Maskell (Eds.), *Climate Change 1995: The Science of Climate Change*, 572 pp., Cambridge Univ. Press, New York, 1996.
- Hütsch, B. W., Methane oxidation in soils of two long-term fertilization experiments in Germany, *Soil Biol. Biochem.*, 28, 773-782, 1996.
- Hütsch, B. W., C. P. Webster, and D. S. Powlson, Long-term effects of nitrogen fertilization on methane oxidation in soil of the Broadbalk Wheat Experiment, *Soil Biol. Biochem.*, 25, 1307-1315, 1993.
- Hütsch, B. W., C. P. Webster, and D. S. Powlson, Methane oxidation in soil as affected by land use, soil pH and N fertilization, *Soil Biol. Biochem.*, 26, 1613-1622, 1994.
- Keller, M., E. Veldkamp, A. M. Weltz, and W. A. Reiners, Effect of pasture age on soil trace-gas emissions from a deforested area of Costa Rica, *Nature*, 365, 244-246, 1993.
- King, G. M., and A. P. S. Adamsen, Effects of temperature on methane consumption in a forest soil and in pure cultures of the methanotroph *Methylomonas rubra*, *Appl. Environ. Microbiol.*, 58, 2758-2763, 1992.
- King, G.M., and S. Schnell, Effect of increasing atmospheric methane concentration on ammonium inhibition of soil methane consumption, *Nature*, 370, 282-284, 1994.

- Koschorreck, M., and R. Conrad, Oxidation of atmospheric methane in soil: Measurements in the field, in soil cores and in soil sample, *Global Biogeochem. Cycles*, 7, 109-121, 1993.
- Kruse, C. W., P. Moldrup, and N. Iversen, Modelling diffusion and reaction in soils, II, Atmospheric methane diffusion and consumption in soils, *Soil Sci.*, 161, 355-365, 1996.
- Leemans, R., Possible changes in natural vegetation patterns due to a global warming, *IIASA Working Pap. WP-90-08*, 22 pp., Int. Inst. of App. Syst. Anal., Luxemburg, Austria, 1990.
- Leemans, R., Global Holdridge Life Zone Classifications, in *Global Ecosystems Database Version 1.0: Disc A*, Nat. Geophys. Data Cen., Boulder, Colo., 1992.
- Legates, D. R., and C. J. Willmott, Monthly average surface air temperature and precipitation, in *Global Ecosystems Database Version 1.0: Disc A*, Nat. Geophys. Data Cen., Boulder, Colo., 1992.
- Martikainen, P. J., H. Nykänen, J. Alm, and J. Silvola, Changes in fluxes of carbon dioxide, methane and nitrous oxide due to forest drainage of mire sites of different trophy, *Plant Soil*, 168-169, 571-577, 1995.
- Matson, P. A., P. M. Vitousek, and D. S. Schimel, Regional extrapolation of trace gas flux based on soils and ecosystems, in *Exchange of Trace Gases Between Terrestrial Ecosystems and the Atmosphere*, edited by M. O. Andreae and D. S. Schimel, pp. 97-108, John Wiley, New York, 1989.
- Matthews, E., Global vegetation and land use: New high-resolution data bases for climate studies, J. Clim. Appl. Meteorol., 22, 474-487, 1983.
- Matthews, E., and I. Fung, Methane emission from natural wetlands: Global distribution, area, and environmental characteristics of sources, *Global Biogeochem. Cycles*, 1, 61-86, 1987.
- Millington, R. J., Gas diffusion in porous media, *Science, 130*, 100-102, 1959.
- Millington, R. J., and J. P. Quirk, Permeability of porous solids, *Trans. Faraday Soc.*, 57, 1-8, 1961.
- Millington, R. J., and R. C. Shearer, Diffusion in aggregated porous media, *Soil Sci.*, 111, 372-378, 1971.
- Moldrup, P., C. W. Kruse, T. Yamaguchi, and D. E. Rolston, Modelling diffusion and reaction in soils, I, A diffusion and reaction corrected finite difference calculation scheme, *Soil Sci.*, 161, 347-354, 1996a.
- Moldrup, P., C. W. Kruse, D. E. Rolston, and T. Yamaguchi, Modelling diffusion and reaction in soils, III, Predicting gas diffusivity from the Campbell soil-water retention model, *Soil Sci.*, 161, 366-375, 1996b.
- Monteith, J. L., and M. Unsworth, *Principles of Environmental Physics*, 291 pp., Edward Arnold, London, 1990.
- Mosier, A. R., W. J. Parton, D. W. Valentine, D. S. Ojima, D. S. Schimel, and J. A. Delgado, CH4 and N2O fluxes in the Colorado shortgrass steppe, 1, Impact of landscape and nitrogen addition, *Global Biogeochem. Cycles*, 10, 387-399, 1996.
- Nesbit, S. P., and G. A. Breitenbeck, A laboratory study of factors influencing methane uptake by soils, *Agric. Ecosyst. Environ.*, 41, 39-54, 1992.
- Nielson, K. K., V. C. Rogers, and G. W. Gee, Diffusion of radon through soils: A pore distribution model, *Soil Sci. Soc. Am. J., 48*, 482-487, 1984.
- Ojima, D. S., D. W. Valentine, A. R. Mosier, W. J. Parton, and D. S. Schimel, Effect of land use change on methane oxidation in temperate forest and grassland soils, *Chemosphere*, 26, 675-685, 1993.
- Olesen, T., P. Moldrup, K. Henriksen, and L. W. Petersen, Modelling diffusion and reaction in soils, IV, New models for predicting ion diffusivity, *Soil Sci.*, 161, 633-645, 1996.
- Parton, W. J., A. R. Mosier, D. S. Ojima, D. W. Valentine, D. S. Schimel, K. Weier, and A. E. Kulmala, Generalized model for N<sub>2</sub> and N<sub>2</sub>O production from nitrification and denitrification, *Global Biogeochem. Cycles*, 10, 401-412, 1996.
- Potter, C. S., J. T. Randerson, C. B. Field, P. A. Matson, P. M. Vitousek, H. A. Mooney, and S. A. Klooster, Terrestrial ecosystem production: A process model based on global satellite and surface data, *Global Biogeochem. Cycles*, 7, 811-841, 1993.
- Potter, C. S., E. A. Davidson, and L. V. Verchot, Estimation of global biogeochemical controls and seasonality in soil methane consumption, *Chemosphere*, 32, 2219-2246, 1996.
- Reeburgh, W. S., S. C. Whalen, and M. J. Alperin, The role of methylotrophy in the global methane budget, in *Microbial Growth on C-1 Compounds*, edited by J. C. Murrell and D. P. Kelly, pp. 1-14, Intercept, Andover, England, 1993.

- Reeburgh, W. S., A. I. Hirsch, F. J. Sansone, B. N. Popp, and T. M. Rust, Carbon kinetic isotope effect accompanying microbial oxidation of methane in boreal forest soils, *Geochim. Cosmochim. Acta*, 61, 4761-4767, 1997.
- Rodhe, H., A comparison of the contribution of various gases to the greenhouse effect, *Science*, 248, 1217-1219, 1990.
- Saxton, K. E., W. J. Rawls, J. S. Romberger, and R. I. Papendick, Estimating generalized soil-water characteristics from texture, *Soil Sci. Soc. Am. J.*, 50, 1031-1036, 1986.
- Schimel, D.S., and C.S. Potter, Process modelling and spatial extrapolation, in *Biogenic Trace Gases: Measuring Emissions From Soil and Water*, edited by P. A. Matson and R. C. Harriss, pp. 358-383, Blackwell Sci., Cambridge, Mass., 1995.
- Schnell, S., and G. M. King, Mechanistic analysis of ammonium inhibition of atmospheric methane consumption in forest soils, *Appl. Environ. Microbiol.*, 60, 3514-3521, 1994.
- Scotter, D. R., G. W. Thurtell, and P. A. C. Raats, Dispersion resulting from sinusoidal gas flow in porous materials, *Soil Sci.*, 104, 306-308, 1967.
- Steudler, P. A., R. D. Bowden, J. M. Melillo, and J. D. Aber, Influence of nitrogen fertilization on methane uptake in temperature forest soils, *Nature*, 341, 314-316, 1989.
- Striegl, R. G., Diffusional limits to the consumption of atmospheric methane by soils, *Chemosphere*, 26, 715-720, 1993.
- Striegl, R. G., and A. L. Ishii, Diffusion and consumption of methane in an unsaturated zone in north-central Illinois, U.S.A., J. Hydrol., 111, 133-143, 1989.
- Striegl, R. G., T. A. McConnaughey, D. C. Thorstenson, E. P. Weeks, and J. C. Woodward, Consumption of atmospheric methane by desert soils, *Nature*, 357, 145-147, 1992.
- Tate, C. M., and R. S. Striegl, Methane consumption and carbon dioxide emission in tallgrass prairie: Effects of biomass burning and conversion to agriculture, *Global Biogeochem. Cycles*, 7, 735-748, 1993.
- Torn, M. S., and J. Harte, Methane consumption by Montane soils: Implications for positive and negative feedback with climatic change, *Biogeochem.*, 32, 53-67, 1996.
- Troech, F. R., J. D. Jabro, and D. Kirkham, Gaseous diffusion equations for porous materials, *Geoderma*, 28, 239-253, 1982.
- Vörösmarty, C. J., B. Moore, A. L. Grace, and P. M. Gildea, Continental scale models of water balance and fluvial transport: An application to South America, *Global Biogeochem. Cycles*, *3*, 241-265, 1989.
- Webb, R. S., C. E. Rosenzweig, and E. R. Levine, A global data set of soil particle size properties, *NASA Tech. Memo.* 4286, 33 pp., 1991.
- Webb, R. S., C. E. Rosenzweig, and E. R. Levine, A global data set of soil particle size properties, in *Global Ecosystems Database Version* 1.0: Disc A, Nat. Geophys. Data Cen., Boulder, Colo., 1992.
- Whalen, S. C., and W. S. Reeburgh, Consumption of atmospheric methane by tundra soils, *Nature*, 346, 160-162, 1990.
- Whalen, S. C., and W. S. Reeburgh, Moisture and temperature sensitivity of CH<sub>4</sub> oxidation in boreal soils, *Soil Biol. Biochem.*, 28, 1271-1281, 1996.
- Whalen, S. C., W. S. Reeburgh, and K. A. Sandbeck, Rapid methane oxidation in a landfill cover soil, *Appl. Environ. Microbiol.*, 56, 3405-3411, 1990.
- Whalen, S. C., W. S. Reeburgh, and V. Barber, Methane consumption by taiga, *Global Biogeochem. Cycles*, 5, 261-273, 1991.
- Whalen, S. C., W. S. Reeburgh, and V. A. Barber, Oxidation in boreal forest soils: A comparison of seven measures, *Biogeochem.*, 16, 181-211, 1992.
- Yavitt, J. B., J. A. Simmons, and T. J. Fahey, Methane fluxes in a northern hardwood forest ecosystem in relation to acid precipitation, *Chemosphere*, 26, 721-730, 1993.

K. Gregson and S. J. Marshall, School of Biological Sciences, University of Nottingham, Sutton Bonington Campus, Loughborough, Leicestershire, LE12 5RD, England, UK. (e-mail: stewart.marshall@nottingham.ac.uk)

A. J. Ridgwell, School of Environmental Sciences, University of East Anglia, Norwich, East Anglia, NR4 7TJ, England, UK.

(Received January 2, 1998; revised June 5, 1998; accepted September 11, 1998.)

<sup>1</sup> Now at School of Environmental Sciences, University of East Anglia, Norwich, England.

Copyright 1998 by the American Geophysical Union.

Paper number GBC-1998900004. 0886-6236/98/GBC-1998900004\$12.00 RIDGWELL ET AL.: CONSUMPTION OF ATMOSPHERIC METHANE BY SOILS RIDGWELL ET AL.: CONSUMPTION OF ATMOSPHERIC METHANE BY SOILS RIDGWELL ET AL.: CONSUMPTION OF ATMOSPHERIC METHANE BY SOILS RIDGWELL ET AL.: CONSUMPTION OF ATMOSPHERIC METHANE BY SOILS RIDGWELL ET AL.: CONSUMPTION OF ATMOSPHERIC METHANE BY SOILS RIDGWELL ET AL.: CONSUMPTION OF ATMOSPHERIC METHANE BY SOILS RIDGWELL ET AL.: CONSUMPTION OF ATMOSPHERIC METHANE BY SOILS RIDGWELL ET AL.: CONSUMPTION OF ATMOSPHERIC METHANE BY SOILS RIDGWELL ET AL.: CONSUMPTION OF ATMOSPHERIC METHANE BY SOILS RIDGWELL ET AL.: CONSUMPTION OF ATMOSPHERIC METHANE BY SOILS RIDGWELL ET AL.: CONSUMPTION OF ATMOSPHERIC METHANE BY SOILS RIDGWELL ET AL.: CONSUMPTION OF ATMOSPHERIC METHANE BY SOILS RIDGWELL ET AL .: CONSUMPTION OF ATMOSPHERIC METHANE BY SOILS RIDGWELL ET AL.: CONSUMPTION OF ATMOSPHERIC METHANE BY SOILS **Figure 1.** Scalar function  $r_T$  for the effect of temperature on methanotrophic CH<sub>4</sub> oxidation activity (equation (9b)). Also shown are experimental data for CH<sub>4</sub> oxidation rate, scaled to a value of unity at  $T = 0^{\circ}$ C, from *Dunfield et al.* [1993], *Whalen et al.* [1990], and *Whalen and Reeburgh* [1996].

Figure 2. Schematic representation of the global atmospheric methane soil consumption model. Shaded and unshaded boxes represent input data sets and calculation processes, respectively. The soil water balance and diffusion-consumption submodels are delineated by dashed lines.

**Figure 3.** Sensitivity of the annual global uptake of atmospheric  $CH_4$  by soils ( $J_{tot}$ ) to the degree of inhibition of methanotrophic oxidation activity resulting from the conversion of land for agriculture.

**Figure 4.** Seasonality of the monthly uptake of atmospheric  $CH_4$  by soils, averaged by 30° latitude zones.

**Figure 5.** Sensitivity of the annual global uptake of atmospheric CH<sub>4</sub> by soils  $(J_{tot})$  to the choice of value for base oxidation rate constant  $k_0$ .

**Figure 6.** Sensitivity of the annual global uptake of atmospheric  $CH_4$  by soils  $(J_{tot})$  to a uniform increase in average monthly temperatures across the globe, with fixed (solid circles) and variable (solid squares) monthly soil moisture.

**Plate 1**. Global distribution of annual uptake of atmospheric  $CH_4$  by soils predicted by (a) the basic model and (b) the fixed 0.087 ppmv cm<sup>-1</sup> soil gradient model.

**Figure 1**. Scalar function  $r_T$  for the effect of temperature on methanotrophic CH<sub>4</sub> oxidation activity (equation (9b)). Also shown are experimental data for CH<sub>4</sub> oxidation rate, scaled to a value of unity at T = 0°C, from *Dunfield et al.* [1993], *Whalen et al.* [1990], and *Whalen and Reeburgh* [1996].

Figure 2. Schematic representation of the global atmospheric methane soil consumption model. Shaded and unshaded boxes represent input data sets and calculation processes, respectively. The soil water balance and diffusion-consumption submodels are delineated by dashed lines.

Figure 3. Sensitivity of the annual global uptake of atmospheric  $CH_4$  by soils ( $J_{tot}$ ) to the degree of inhibition of methanotrophic oxidation activity resulting from the conversion of land for agriculture.

Figure 4. Seasonality of the monthly uptake of atmospheric  $CH_4$  by soils, averaged by 30° latitude zones.

Figure 5. Sensitivity of the annual global uptake of atmospheric  $CH_4$  by soils  $(J_{tot})$  to the choice of value for base oxidation rate constant  $k_0$ .

Figure 6. Sensitivity of the annual global uptake of atmospheric  $CH_4$  by soils  $(J_{tot})$  to a uniform increase in average monthly temperatures across the globe, with fixed (solid circles) and variable (solid squares) monthly soil moisture.

**Plate 1**. Global distribution of annual uptake of atmospheric  $CH_4$  by soils predicted by (a) the basic model and (b) the fixed 0.087 ppmv cm<sup>-1</sup> soil gradient model.

<b>Table 1.</b> Measured Soil Methane Fluxes $J_{CH4}$ Compared With Values Calculated With the
Diffusion-Consumption Scheme Using Experimentally Determined Values of CH <sub>4</sub> Diffusivity D <sub>CH4</sub> and
Temperature T and an Optimized Value for the Base Oxidation Rate Constant $k_0$

D <sub>CH4</sub> ,	Τ,	$J_{\rm CH4}$ Observed,	$J_{\rm CH4}$ Calculated,	Reference
cm <sup>2</sup> s <sup>-1</sup>	°C	$\mathrm{mg}\mathrm{m}^{-2}\mathrm{d}^{-1}\mathrm{CH}_4$	$\mathrm{mg}\mathrm{m}^{-2}\mathrm{d}^{-1}\mathrm{CH}_4$	
0.064	12.5 <sup>a</sup>	2.9	1.79	Dörr et al. [1993]
0.032	12.5 <sup>a</sup>	1.5	1.54	Dörr et al. [1993]
0.058	12.5 <sup>a</sup>	2.9	1.76	Dörr et al. [1993]
0.0105	12.5 <sup>a</sup>	0.35	1.02	Dörr et al. [1993]
0.0025	12.5 <sup>a</sup>	0.23	0.36	Dörr et al. [1993]
0.036	$0.0^{a}$	0.7	0.80	Dörr et al. [1993]
0.069 <sup>b</sup>	10.0 <sup>a</sup>	1.7	1.57	Striegl [1993]
0.043	14.0	0.9 <sup>c</sup>	1.78	Koschorreck and Conrad [1993]
0.029	23.0	2.0	2.08	Koschorreck and Conrad [1993]
0.041 <sup>b</sup>	4.5	0.55	1.06	Whalen et al. [1992]
0.036 <sup>b</sup>	4.1	0.22	1.01	Whalen et al. [1992]
0.095 <sup>b</sup>	1.5	0.62	0.96	Whalen et al. [1992]
0.048 <sup>b</sup>	2.7	0.55	0.97	Whalen et al. [1992]

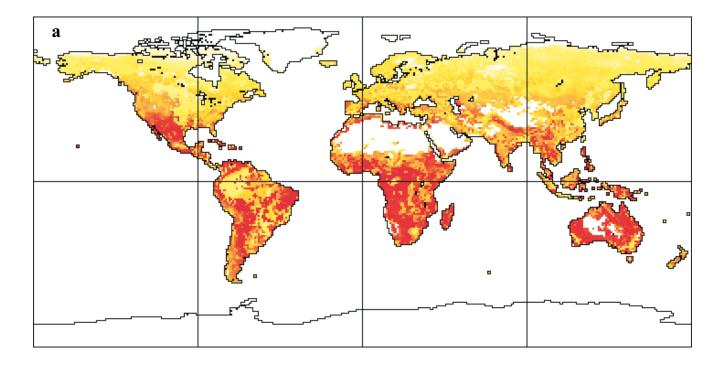
Diffusion-consumption scheme is given by equation (4). Value for the base oxidation rate constant  $k_0$  was  $8.7 \times 10^{-4}$  s<sup>-1</sup>. <sup>a</sup> Estimated temperature. <sup>b</sup> Estimated from topsoil air-filled porosity. <sup>c</sup> Average flux.

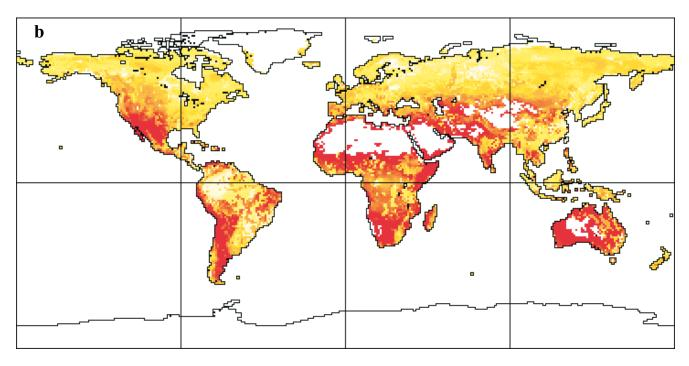
**Table 2.** Methane Consumption by Soils, Averaged by Aggregated Holdridge Life Zone, for Both the Reference Case and a No

 Agriculture Scenario, Together With Percentage Reduction in Uptake Due to Cultivation

Aggregated Holdridge Life Zone		Flux Rate, m	Flux Rate, mg m <sup>-2</sup> yr <sup>-1</sup> CH <sub>4</sub>		Annual Sink, Tg yr <sup>-1</sup> CH <sub>4</sub>		
Class	Description	Reference	No Agriculture	Area, 10 <sup>6</sup> km <sup>2</sup>	Reference	No Agriculture	Cultivation-Related Reduction in Uptake, %
1	Tundra	100.2	100.3	10.5	1.05	1.05	0.0
2	Cold Parklands	207.0	210.3	2.8	0.59	0.59	0.0
3	Forest Tundra	161.0	161.8	8.9	1.44	1.45	0.7
4	Boreal Forest	187.3	196.4	15.2	2.85	2.99	4.7
5	Cool Desert	265.0	274.2	4.0	1.07	1.11	3.6
6	Steppe	255.9	316.9	7.4	1.91	2.36	19.1
7	Temperate Forest	240.6	297.3	10.0	2.41	2.98	19.1
8	Hot Desert	179.2	183.4	20.9	3.74	3.83	2.3
9	Chapparal	343.9	429.9	5.6	1.94	2.42	19.8
10	Warm Temperate Forest	331.6	385.5	3.2	1.07	1.24	13.7
11	Tropical Semiarid	420.3	462.9	9.5	4.01	4.42	9.3
12	Tropical Dry Forest	452.5	504.3	14.9	6.73	7.50	10.3
13	Tropical Seasonal Forest	411.9	439.7	15.1	6.22	6.64	6.3
14	Tropical Rain Forest	333.8	345.5	8.5	2.83	2.92	3.1
TOTAL				136.7	37.84	41.50	

Aggregated Holdridge life zone is from Leemans [1992].





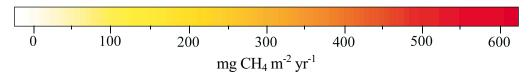
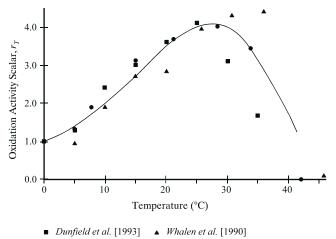


Plate 1



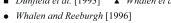


Figure 1

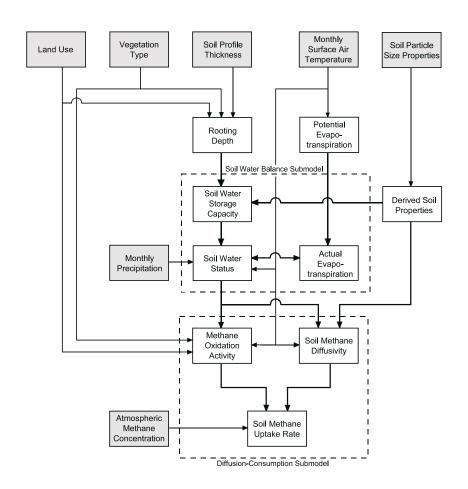


Figure 2

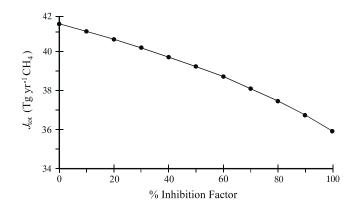


Figure 3

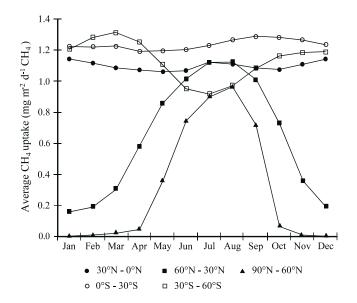


Figure 4

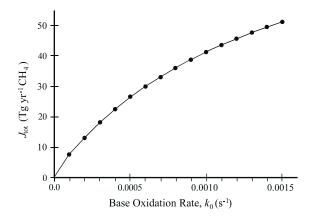


Figure 5

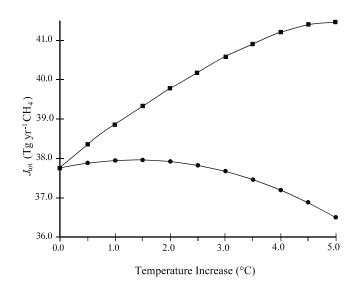


Figure 6